

The Voice of Children in Bradford

We worked with children in year 6 and year 7 across Bradford.

The children told us about their worries about starting a new school and they also told us what helped them the most. Listening to the voices of children in Bradford about transition helped us to make this booklet.


The children developed ten top tips about transitioning to secondary school and we have created this booklet to help you prepare for Secondary school.

"Always do your best and try your hardest" "Be prepared" "Be Patient- you will make friends" "Ask someone for help" "Always have your Planner" "Be early if you can" "Respect others" "School tour or visit" "Don't be worried" "Map in the back of your planner"



The children created story boards too and we

transformed these into an animation video.



You can watch the video by going to this website: <u>https://</u> <u>youtu.be/BO9NiD3RkBg</u>

The video is also on our website which can be found here:

https://barnardossendiass.org.uk/bradford-sendiass/children-

young-people



Top Tip Number One

"Always do your best and try your hardest"

Remember you can only do your best, we all have things we find hard and things that we are good at.

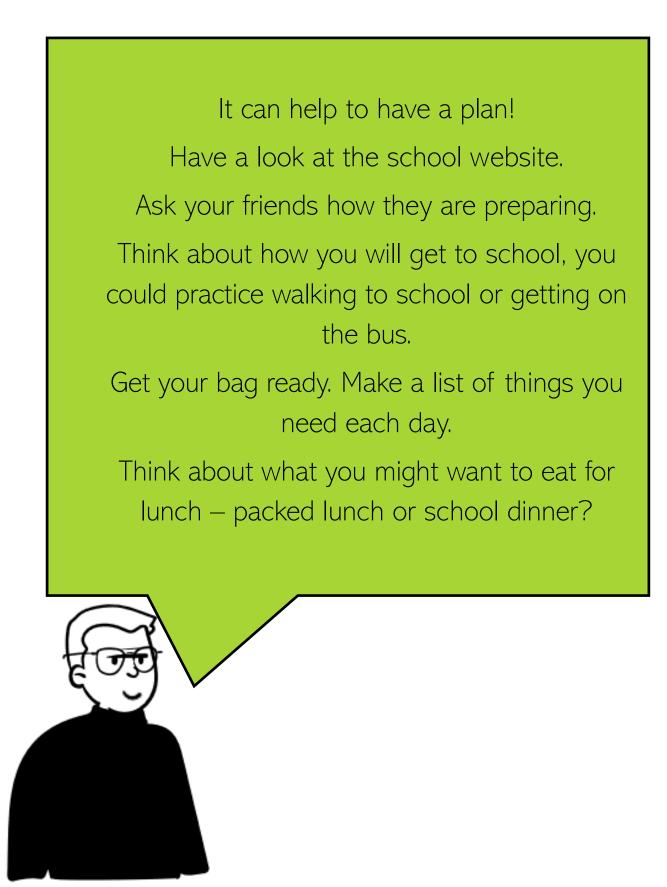
If you don't understand something ask your teacher if they can explain it in a different way—you might have some good ideas that could help other children too! Why not make a list of things you are good at and things that you might need a bit of help with?


Draw pictures or write in the boxes below

I am good at:	I need help with:	

Top Tip Number Two

"Be prepared"





Top Tip Number Three

"Be Patient- you will make friends"

Its normal to be nervous about

meeting new people.

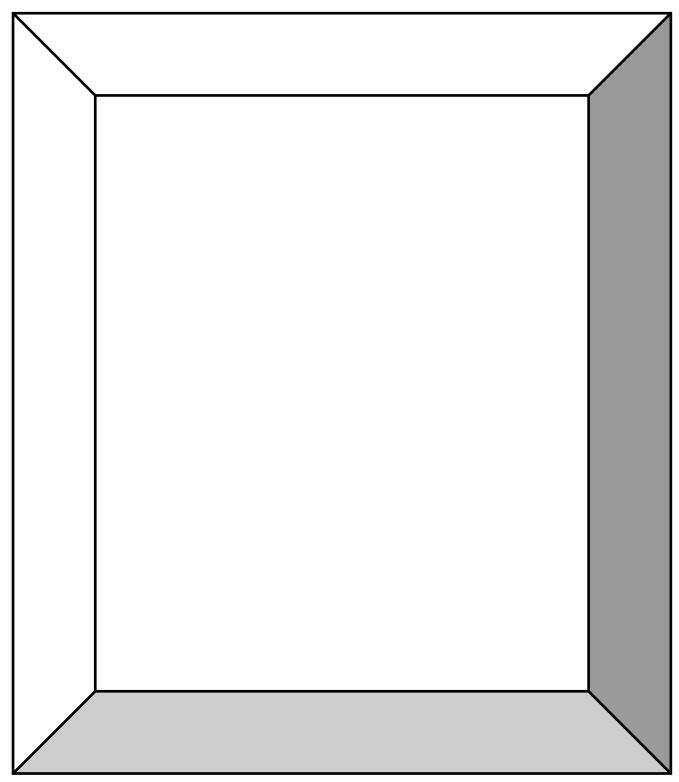
Remember that the other children may feel the same as you. New schools will try to put you in some lessons with friends from

primary school.

You could also try joining in with extra activities like football or reading club to meet new people who like the same things as you!



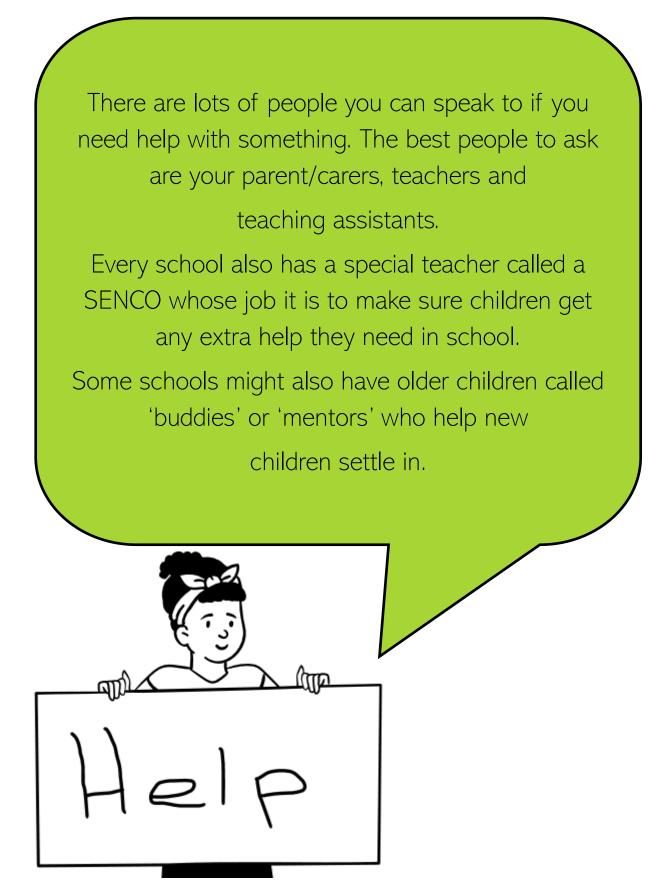
What do I like to do in my free time?



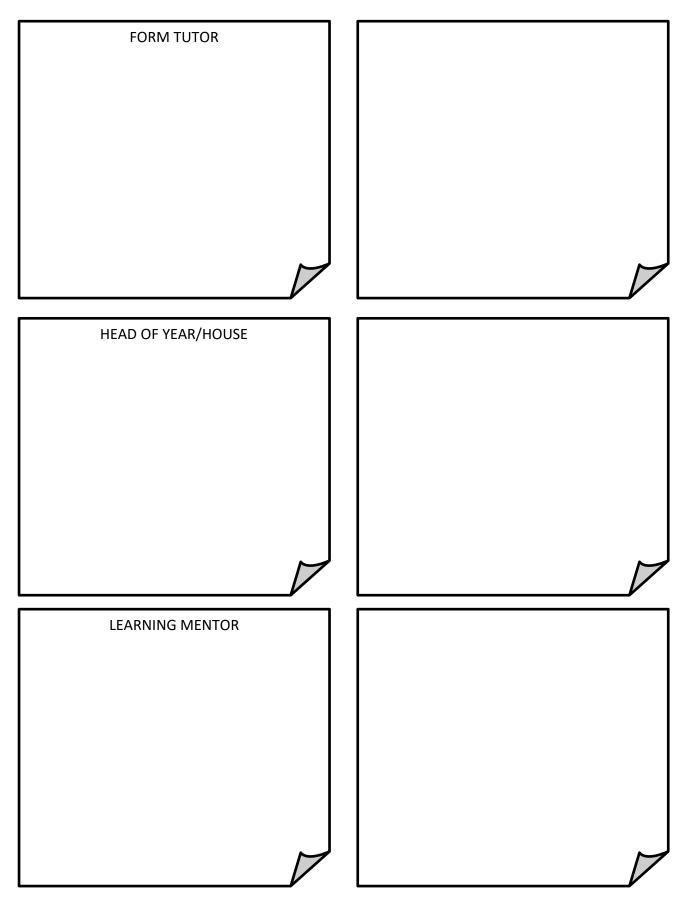
Now, find out if your new school has any extra activities that you can join in with!

Top Tip Number Four

"Ask someone for help"

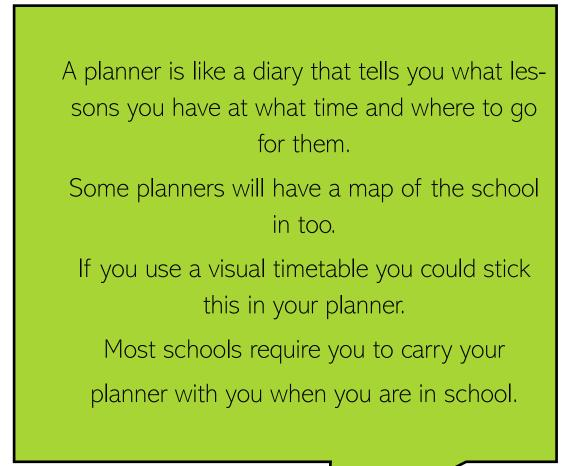


Think about who you might ask for help when you have a problem and write their names below. You can look back at this when you need to ask for help.



Top Tip Number Five

"Always have your Planner"





Your planner should be on the list of things you need in your bag every day (See page 7)

> Schools usually have a temporary planner if you do forget yours so don't worry too much, but try to get into the habit of remembering to keep your planner in your bag.

> > If I do forget my planner I can go to

> > > to ask for help.

Top Tip Number Six

"Be early if you can"

Try to get to school on time. Aiming to get there on time means you can find your classroom or meet friends in the playground before you go in. If you are on time then you may feel calmer and more ready to start the school day.

What time d My school day s			
My journey take	es		
I travel to schoo	ol by		
I travel to schoo	l with		
l set off from ho	ome at		
Use this s	space to pla	an your journey	/:
	ŝ		

Top Tip Number Seven

"Respect others"

Respecting people means listening to what they have to say, and not doing or saying things that might make them sad or

angry.

This is likely to be one of the school rules, but it is a good rule to follow every day.

If you respect others they will

respect you.



Some of the ways I can be respectful are:

Some of the ways I could hurt someone's feelings are:

If I think someone else in my school is not being respectful I can tell a safe adult

Top Tip Number Eight

"School tour or visit"

Sometimes children from your class will visit your new school together for a tour so you can see inside the school building and where everything will be. Your parent/carer can also contact the school to arrange a visit if needed. Children told us this made them feel braver about starting a new school.



If you have not had a visit or tour of your new school, try not worry, have a look at the school Website. Some schools have photos and a virtual tour of the school. What do I remember from my

visit?

Who did I meet?

Draw a picture of the first thing

you remember when you went to

visit your new school.


Top Tip Number Nine

"Don't be worried"

It's normal to be worried sometimes, here are some things that might help you to calm down:

- Take 3 deep breaths
- count to 10
- write down your worries
- do some drawing or colouring
- talk to someone
- write down all the good things you would like to happen





Top Tip Number Ten

"Map in the back of your planner"

Your planner should have a map in which will show you where to go for your lessons, where the toilets are, where to go for lunch.

If there isn't a map already in there you can ask a teacher for one, or maybe draw one yourself after your school visit if it helps.



Again, take a look at the photos on the school website to remind yourself what the school looks like

Barnardo's SENDIASS

Telephone:	01274 513300
Email:	bradfordSENDIASS@barnardos.org.uk
Web:	https://barnardossendiass.org.uk/bradford-sendiass/
Address:	40-42 Listerhills Science Park
	Campus Road
	BD7 1HR

